

Q1/21 Earnings Summary April 29, 2021





Forward-Looking Information

FORWARD-LOOKING INFORMATION

This presentation contains forward-looking information (forward-looking statements). Words such as "may", "can", "would", "villa", "intend", "plan", "anticipate", "believe", "aim", "seek", "propose", "contemplate", "estimate", "focus", "strive", "forecast", "expect", "project", "target", "potential", "objective", "continue", "outlook", "vision", "opportunity" and similar expressions suggesting future events or future performance, as they relate to the Corporation or any affiliate of the Corporation, are intended to identify forward-looking statements. In particular, this presentation contains forward-looking statements with respect to, among other things, business objectives, strategy, expected growth, results of operations, performance, business projects and opportunities and financial results. Specifically, such forward-looking statements included in this document include, but are not limited on statements with respect to the following: expectation for a leverage ratio decrease of up to 0.5x over 2021 relative to the 2020 run-rate levels and toward achiever and storage business objectives. Such as "may", "can", "seek", "project", "target", "potential", "objective", "aim", "seek", "project", "target", "project", "target", "potential", "objective", "contract by a statements, uppertunity" and similar expressions suggesting future events or future events or any affiliate of the Corporation, are intended to identify forward-looking statements. In particular, this presentation contains forward-looking statements with respect to the altorease of up to 0.5x over 2021 relative to the 2020 run-rate levels and toward achiever and to be observed to normalized EBITDA; expected 2021 capital expenditure plan of \$910 million; segment and project allocation of planned capital expenditures in 2021; contract type and counterparty credit expectations in the Midstream segment, anticipated retail/commercial EBITDA allocation in the Utilities Segment in 2021 and anticipated dividend yield. These statements involve known and unknown

AtaGas' forward-looking statements are subject to certain risks and uncertainties which could cause results or events to differ from current expectations, including, without limitation: risk related to COVID -19; health and safety risks; risks related to the integration of Petrogas; operating risks; regulatory risks; cyber security, information, and control systems; litigation risk; climate-related risks, including carbon pricing; changes in law; political uncertainty and civil u

Many factors could cause AltaGas' or any particular business segment's actual results, performance or achievements to vary from those described in this press release, including, without limitation, those listed above and the assumptions upon which they are based proving incorrect. These factors should not be construed as exhaustive. Should one or more of these risks or uncertainties materialize, or should assumptions underlying forward-looking statements prove incorrect, actual results may vary materially from those described in this presentation as intended, planned, anticipated, believed, sought, proposed, estimated, forecasted, expected, projected or targeted and such forward-looking statements included in this presentation, should not be unduly relied upon. The impact of any one assumption, risk, uncertainty, or other factor on a particular forward-looking statement cannot be determined with certainty because they are interdependent and AltaGas' future decisions and actions will depend on management's assessment of all information at the relevant time. Such statements speak only as of the date of this presentation, and does not assume any obligation, to update these forward-looking statements except as required by law. The forward-looking statements.

Financial outlook information contained in this presentation about prospective financial performance, financial position, or cash flows is based on assumptions about future events, including economic conditions and proposed courses of action, based on AltaGas management's (Management) assessment of the relevant information currently available. Readers are cautioned that such financial outlook information contained in this presentation should not be used for purposes other than for which it is disclosed herein.

Additional information relating to AltaGas, including its quarterly and annual MD&A and Consolidated Financial Statements, AIF, and press releases are available through AltaGas' website at www.altagas.ca or through SEDAR at www.sedar.com.

NON-GAAP MEASURES

This presentation contains references to certain financial measures that do not have a standardized meaning prescribed by US GAAP and may not be comparable to similar measures presented by other entities. The non-GAAP measures and their reconciliation to US GAAP financial measures are shown in AltaGas' Management's Discussion and Analysis (MD&A) as at and for the period ended December 31, 2020. These non-GAAP measures provide additional information that management believes is meaningful regarding AltaGas' operational performance, liquidity and capacity to fund dividends, capital expenditures, and other investing activities. Readers are cautioned that these non-GAAP measures should not be construed as alternatives to other measures of financial performance calculated in accordance with US GAAP.

EBITDA is a measure of AltaGas' operating profitability prior to how business activities are financed, assets are amortized, or earnings are taxed. EBITDA is calculated from the Consolidated Statements of Income using net income adjusted for pre-tax depreciation and amortization, interest expense, and income tax expense. Normalized EBITDA includes additional adjustments for transaction costs related to acquisitions and dispositions, unrealized gains on risk management contracts, losses on investments, gains on sale of assets, restructuring costs, dilution loss on equity investment, COVID-19 related costs, provisions on assets, foreign exchange losses, and accretion expenses related to asset retirement obligations. AltaGas presents normalized EBITDA is used by Management to enhance the understanding of AltaGas' earnings over periods. The metric is frequently used by analysts and investors in the evaluation of entities within the industry as it excludes items that can vary substantially between entities depending on the accounting policies chosen, the book value of assets, and the capital structure.

Normalized earnings per share is calculated with reference to normalized net income. Normalized net income represents net income applicable to common shares adjusted for the after-tax impact of transaction costs related to acquisitions, non-controlling interest portion of non-GAAP adjustments, unrealized gains on risk management contracts, losses on investments, gains on sale of assets, provisions on assets, restructuring costs, dilution loss on equity investment, and COVID-19 related costs. Normalized net income is used by Management to enhance the comparability of AltaGas' earnings, as it reflects the underlying performance of AltaGas' business activities.

Normalized funds from operations, normalized adjusted funds from operations, and normalized utility adjusted funds from operations are used to assist Management and investors in analyzing the liquidity of the Corporation. Management uses these measures to understand the ability to generate funds for capital investments, debt repayment, dividend payments, and other investing activities. Funds from operations are calculated from the Consolidated Statements of Cash Flows and are defined as cash from operations before net changes in operating assets and liabilities and expenditures incurred to settle asset retirement obligations. Normalized funds from operations is calculated based on cash from operations and adjusted for changes in operating assets and liabilities in the period and non-operating related expenses (net of current taxes) such as transaction and financing costs related to acquisitions, COVID-19 related costs, and restructuring costs.

Net debt is used by the Corporation to monitor its capital structure and financing requirements. It is also used as a measure of the Corporation's overall financial strength and is presented to provide this perspective to analysts and investors. Net debt is defined as short-term debt (excluding third-party project financing obtained for the construction of certain energy management services projects), plus current and long-term potions of long-term debt, less cash and cash equivalents.

Key Highlights:

Strong Execution of Strategic Plan Delivers Robust First Quarter Results

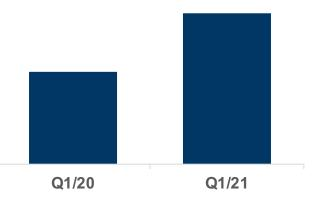
- Normalized EPS¹ of \$1.29 in Q1 2021 compared to \$0.79 in Q1 2020, representing a 63% year-overyear increase.
- Normalized FFO¹ per share of \$2.08 in Q1 2021 compared to \$1.51 in Q1 2020, representing a 38% year-over-year increase.
- Normalized EBITDA¹ of \$674 million in Q1 2021 compared to \$499 million in Q1 2020, representing a 35% year-over-year increase and reflected solid performance across the platform.
- On April 23, 2021, AltaGas monetized its non-core U.S. Transportation and Storage business for cash proceeds of approximately \$344 million (US\$275 million). The transaction is expected to deliver approximately \$485 million of debt repayment. AltaGas' estimates its leverage ratio should decrease by up to 0.5x over 2021 relative to the 2020 run-rate level and move the Company closer to being below 5.0x Net Debt to normalized EBITDA¹.
- The Midstream segment reported record normalized EBITDA of \$304 million in Q1 2021 compared to \$120 million in Q1 2020, representing a 153% year-over-year increase.
- Within the Midstream segment, Global Exports shipped eight vessels from RIPET and six vessels from Ferndale, averaging approximately 85,000 Bbls/d of combined LPGs to Asia in the quarter.
- The Utilities segment reported normalized EBITDA of \$371 million in Q1 2021, representing a \$2 million year-over-year increase. Adjusting for one-time and foreign exchange impacts, normalized EBITDA from the Utilities segment increased approximately 11% year-over-year.
- Given the robust performance year-to-date, AltaGas is increasing its 2021 guidance ranges to: 1) normalized EPS of \$1.65 \$1.80 (previously \$1.45 \$1.55); and 2) normalized EBITDA of \$1.475 billion \$1.525 billion (previously \$1.4 billion \$1.5 billion).

Q1 2021 Normalized EBITDA Growth (\$ millions)²

35% Y/Y Increase




Q1 2021 Normalized EPS Growth (\$/share)² 63% Y/Y Increase



Q1 2021 Financial Results Summary

Q1/21 Financial Results Summary

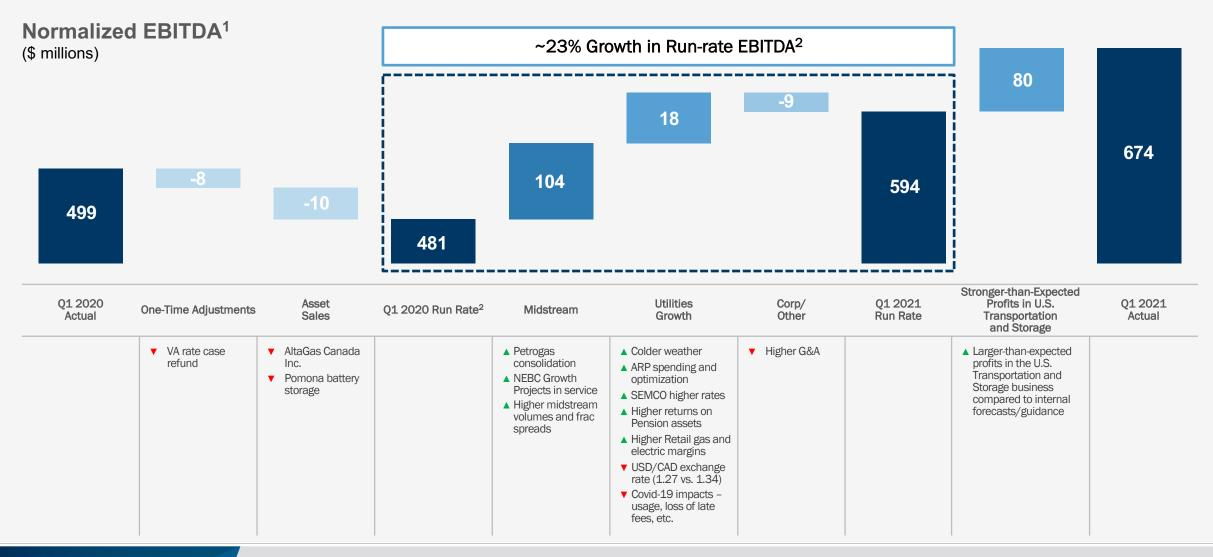






Consolidated: Q1/21 vs. Q1/20

Core Businesses Demonstrate Strong Performance and Durability

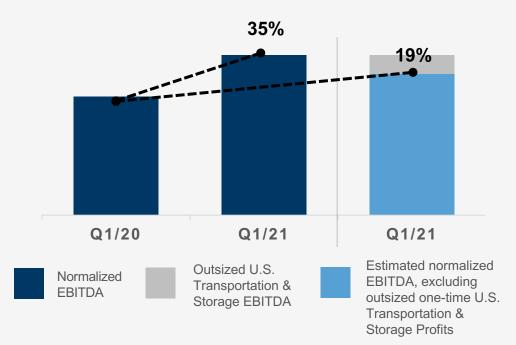


AltaGas

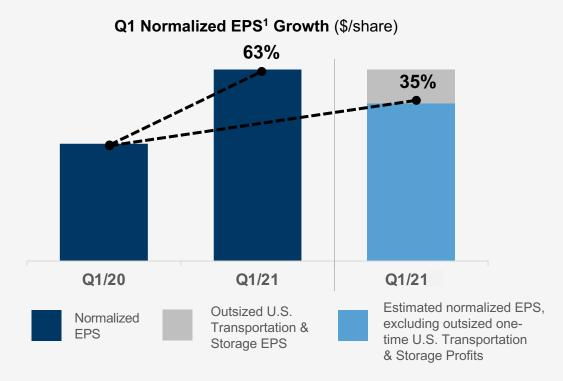
Non-GAAP financial measure; see discussion in the advisories; numbers may not add due to rounding.
 Represents base business net of the impact of lost EBITDA in 2020 associated with 2019/2020 asset sales; and certain one-time items.

Disaggregating the Larger-than-expected U.S. Transportation and Storage Profits

Q1 Normalized EBITDA¹ Growth (\$ millions)



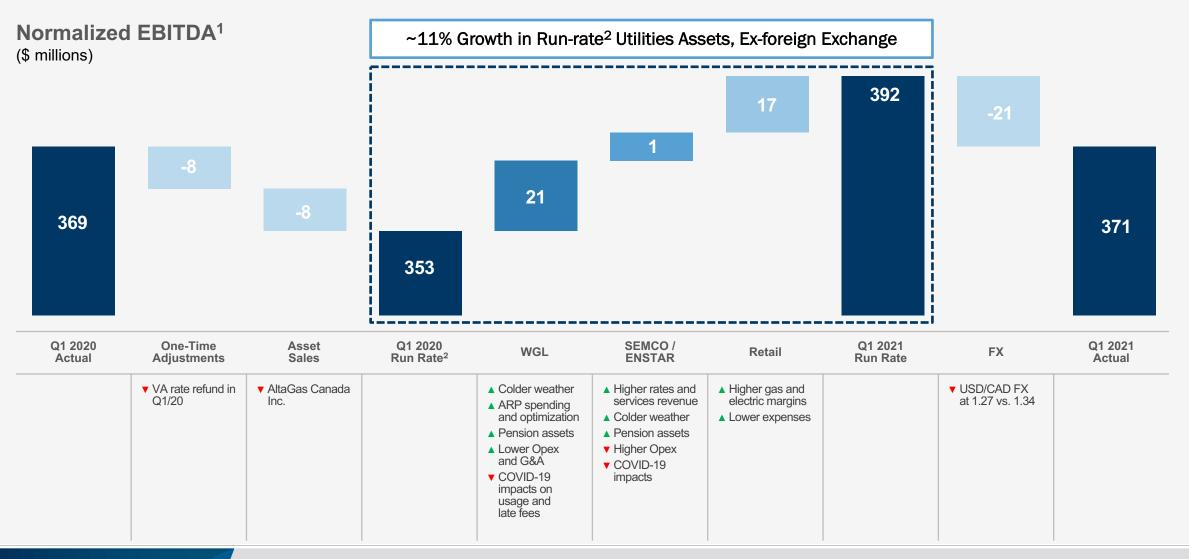
- Normalized EBITDA¹ of \$674 million compared to \$499 million in Q1 2020, representing a 35% Y/Y increase.
- Excluding the outsized one-time profits from the U.S. Transportation & Storage business, normalized EBITDA is estimated to have been \$594 million, representing a 19% Y/Y increase.



- Normalized EPS¹ of \$1.29 compared to \$0.79 in Q1 2020, representing a 63% Y/Y increase.
- Excluding the outsized one-time profits from the U.S. Transportation & Storage business, normalized EPS is estimated to have been \$1.06, representing a 35% Y/Y increase.

Utilities: Q1/21 vs. Q1/20

Strong Performance Underpinned by ARP Spending and Regulatory and Cost Discipline

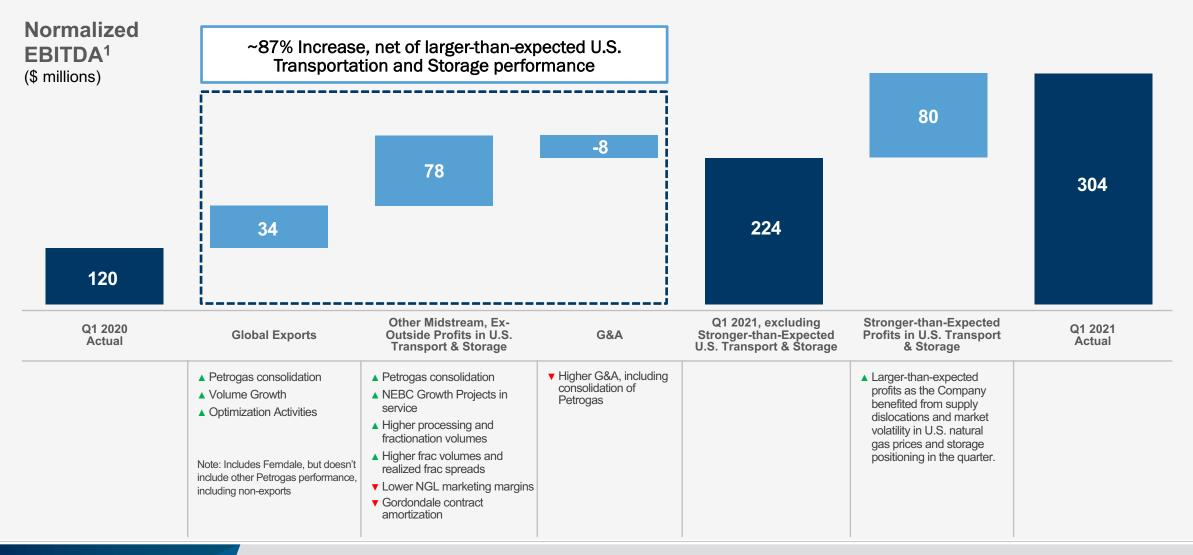


AltaGas

Non-GAAP financial measure; see discussion in the advisories; numbers may not add due to rounding.
 Represents base business net of the impact of lost EBITDA in 2020 associated with 2019/2020 asset sales and certain one-time items.


Midstream: Q1/21 vs. Q1/20

Midstream Demonstrates Strong Performance and Contributions from Petrogas Consolidation



Corporate/Other: Q1/21 vs. Q1/20

Normalized EBITDA¹ (\$ millions)



Q1 2020 Actual	Asset Sales	Q1 2020 Run-Rate ²	Corporate	Q1 2021 Actual
	▼ Power storage		 Higher G&A due to higher share price impacting LTI and DSU. 	

AltaGas

Non-GAAP financial measure; see discussion in the advisories; numbers may not add due to rounding.
 Represents base business net of the impact of lost normalized EBITDA in 2020 associated with 2019/2020 asset sales and certain one-time items.

Q1/21 Normalized EBITDA¹ Variance

(\$ millions)

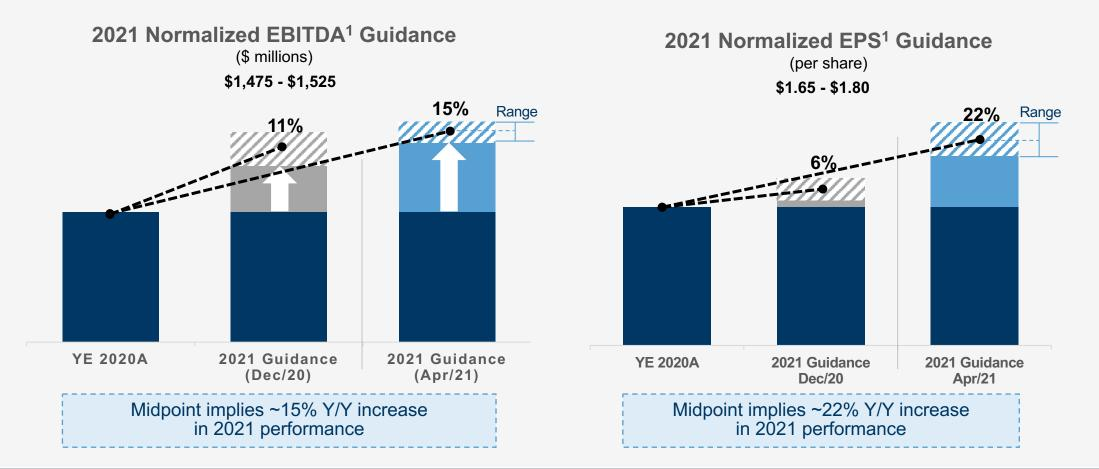
Q1 2021 Normalized EBITDA ¹	Q1 2021	Q1 2020	Variance	Q1 2021 vs Q1 2020 Normalized EBITDA ¹ Drivers
Utilities	371	369	2	 + US Retail higher gas and electric margins + Higher returns on pension assets + ARP Spending and optimization + Colder weather + Customer growth - USD/CAD exchange rate in Q1 2021 of 1.27 vs. 1.34 in Q1 2020 - VA rate refund - Sale of ACI - COVID-19 impacts related to usage and cancellation of late fees
Midstream	304	120	184	 + U.S. Transportation and Storage margins driven by polar vortex + Petrogas consolidation and higher export volumes + NEBC growth projects in service + Higher frac volumes and realized frac spreads + Higher processing volumes - Cessation of MVP AFUDC - Higher G&A on consolidation of Petrogas - Lower NGL marketing margins - Gordondale blend and extend contract amortization - Lower realized RIPET merchant margins
Corporate / Other	(1)	10	(11)	- Higher G&A - Sale of Pomona
Total Normalized EBITDA	674	499	175	



2021 Outlook

2021 Outlook Strong Growth in Base Business Underpins 2021 Outlook

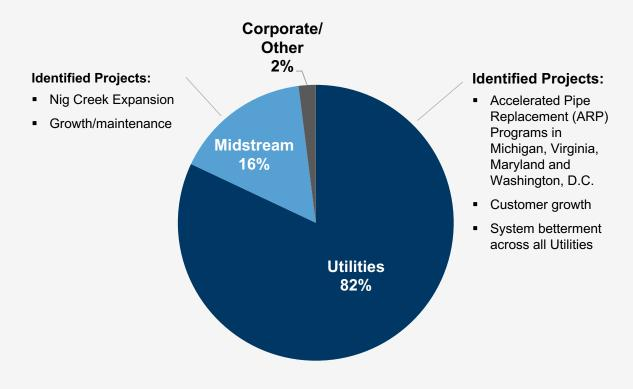
The Company Continues to Execute on its Strategic Plan, Delivers Robust First Quarter and Increases 2021 Financial Guidance Ranges.



2021 Disciplined Capital Allocation

Strong Organic Growth Drives Robust Risk-adjusted Returns

~\$910 million in top-quality projects anticipated to drive earnings growth



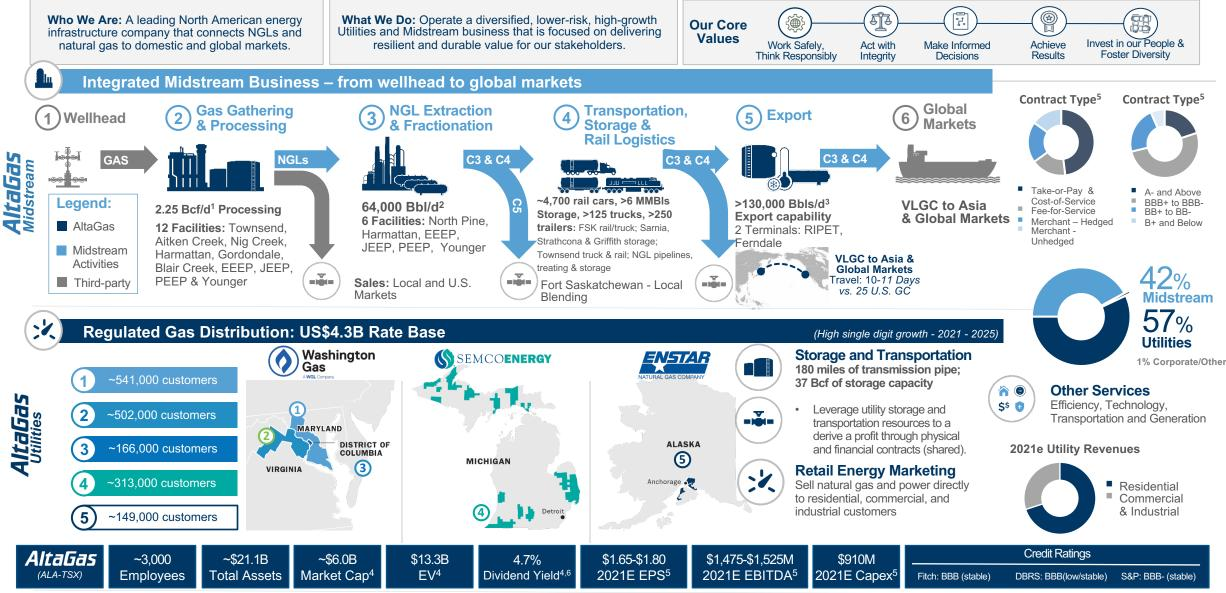
Capital Allocation Criteria:

- **Risk-adjusted returns exceed hurdle rates**, which includes base hurdle rates, a value creation hurdle and required margin of safety to match risk parameters
- Strategic fit that has the prospect of continued organic growth
- Provides long-term earnings and cash flow durability
- Strong commercial underpinning and continue to leave AltaGas positioned for where the market is heading
- Reasonable cash-on-cash payback periods that does not leave the risk of stranded or long-term non-productive capital

AltaGas

See "Forward-looking Information"

Understanding Our Business



Notes: 1. Based on ALA working interest capacity in FG&P and extraction 2. Based on ALA 100% working interest facilities and ALA % capacity in non-operated facilities 3. Includes RIPET and Ferndale 4. As at April 19, 2021. 5. Based on 2021 guidance 6. Reflects dividend increase announced on December 10, 2020. See "Forward-looking Information.